Event Recording in Smart Room

Ivan Galov, Rustam Kadirov, Andrew Vasilev, Dmitry Korzun

Petrozavodsk State University Department of Computer Science

Yaroslavl State University



This project is supported by grant KA179 of Karelia ENPI — joint program of the European Union, Russian Federation and the Republic of Finland





13th FRUCT conference April 25, 2013, Petrozavodsk, Russia



Table of Contents

- 1 Smart Room System
- 2 Event Recorder System
- 3 Systems Integration
- 4 Conclusion



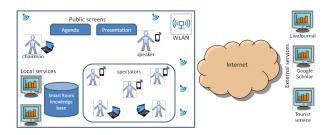


Smart Room in PetrSU

Project is intended for automated conduction of:

- conferences and meetings
- seminars and trainings
- lectures and labs

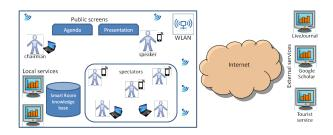
SR system exploits the Smart Space concept and Smart-M3 platform





SmartRoom Functions

- Automatic registration of participant presence
- Presentation and conference management using mobile device
- Measurement of room physical characteristics
- Providing feedback through blogging

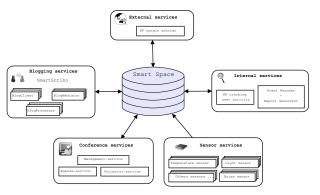






Smart Room Service Architecture

- Services allow users to interact with the Smart Room and obtain different information
- Users access services via personal mobile devices
- Every service is a data source that can be processed and visualized





Event Recording

Event definition

- Data change in smart space identifies event
- Subset of data in smart space describes event

Interval definition

- Event registration indicates interval start
- Another event registration indicates ending
- Intervals may have internal events and intervals





Event Visualization in Smart Room

Visualization of events happenned during the conference allows:

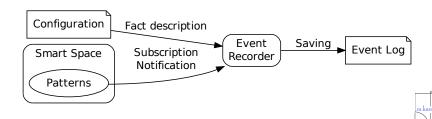
- clearly see the time of event occurrence
- depict relations between events
- produce summary reports for analisys
- debugging cooperation between Smart-M3 agents





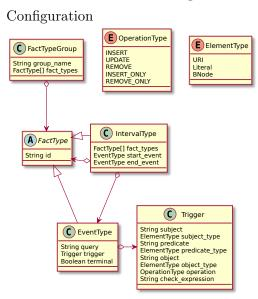
Event Recorder Lifecycle

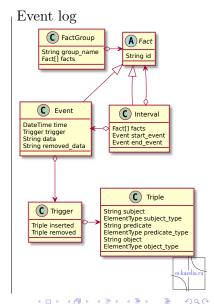
- Read event description from configuration file
- Setup subscriptions to smart space
- Upon recieving notification from SIB, register event and retrieve event description from smart space
- If interval is started, setup subscriptions for internal facts
- Write information into output file



200

Event Recorder Ontological Models





Smart Room Event List

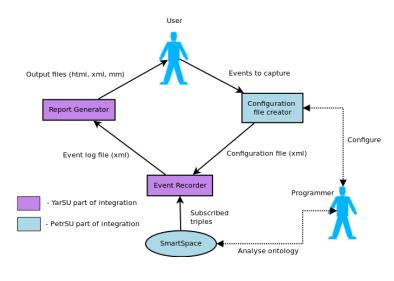
We decided to track the following events:

- Conference start
- Conference end
- Presentation start
- Presentation end
- Slide change
- Participant presence
- New message recieved through the blog service





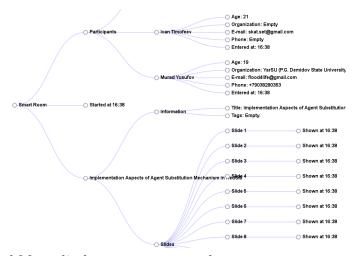
Systems Integration Scheme





200

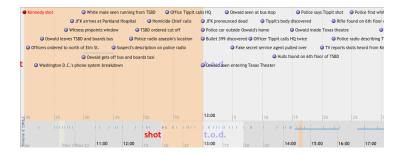
Visualization: Mind Map



- Mind Maps display events as a graph
- Suits best to display complex hierarchical events



Visualization: Timeline



- Timeline displays events in sequental order
- Suits best to display parallel and lasting processes





Results

- Generalization of event recording features to any smart space application
- Integration of the event recording features into the Smart Room system
- Producing summary reports on held events in two formats: mind map and timeline

Further development: support online visualization when reports are formed on-the-fly and immediately provided for public observation

Thank you for attention!



